

Lead scanning

Eventbuizz Lead scanner works as an efficient lead generator straight off your smartphone. Before the scanning is completed, you can gather the attendees signature to comply with regulations regarding data.



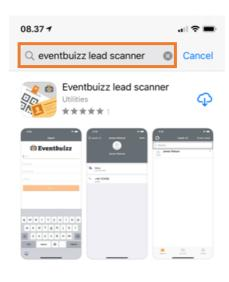


Download Eventbuizz Lead scanner

Go to App Store



Search for Eventbuizz lead scanner




Download Eventbuizz lead scanner to your smart phone





Get started!

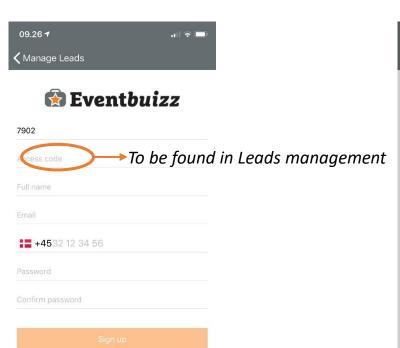
Enter Event code (to be found in Leads management)



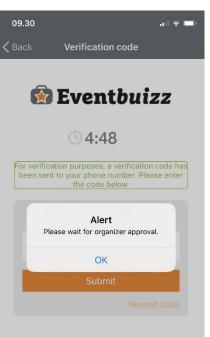
Login with email and password (or authentication code)
Initials are optional



New Leads users can click here and create an account. (Leads management determines if validation is required)

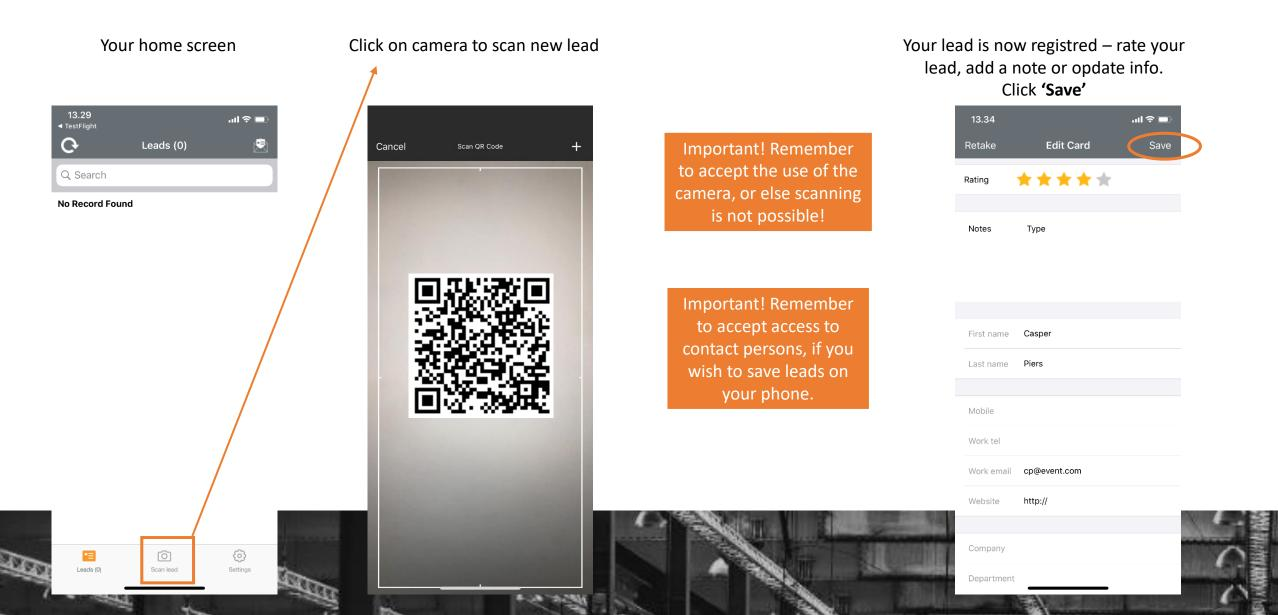


When signing an authentication code is sent to the new user. If organizer approval needed, an email notification is generated.





How to scan?





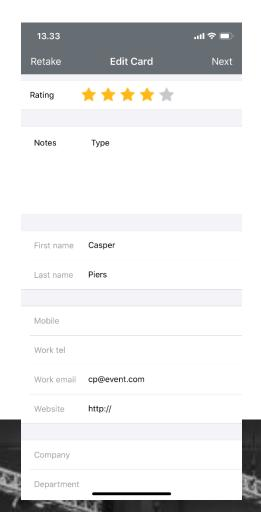
Lead signing acceptance

*=

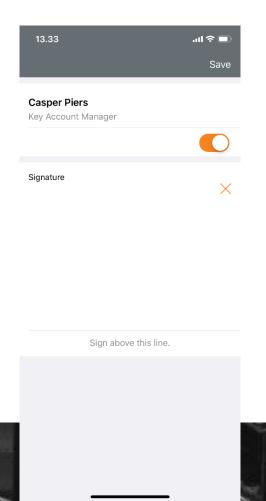
Leads (2)

Scan lead

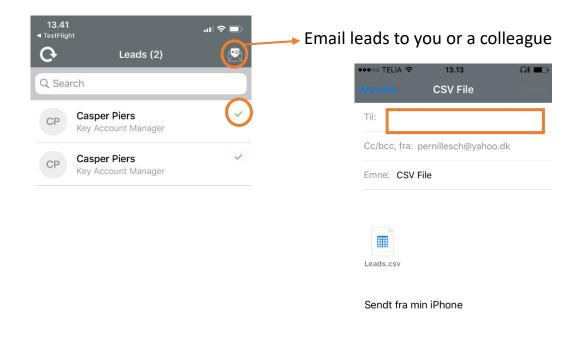
Registred lead who needs to sign for it



Lead person sign whith his/her finger on the screen



Leads overview. Attention: The lead has to be synced before it's saved



63



Overview of leads

In 'Signatures' – you find the url for the collected signatures. Copy the link to your browser to see the signature.

https://my.eventbuizz.com/assets/leads/14200_59d5dc03e413e.jpg

